POWER DIVIDER/COMBINER

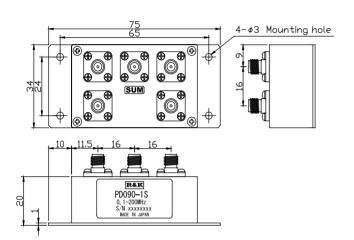


R&K-PD090-1S



OUTLINE DRAWING

XIN MILLIMETERS



Frequency Range :0.1 ~ 200MHz

4Way-0°

Low Cost

■ RoHS Compliance

SPECIFICATIONS

: 0.1 - 200MHz Frequency Range Insertion Loss : 1.2dB (max.)

(Except Theoretical Loss 6.0dB)

Amplitude Balance : 0.4dB (max.) Isolation : 20dB (min.) Phase Balance : 4° (max.) Phase Difference : 0°

Between Output Ports

VSWR (SUM) : 1.5:1 (max.) VSWR (Other) : 1.5:1 (max.)

Impedance : 50 Ω

Maximum RF Input Power : 1W (1.2:1 Load VSWR) Operating Temperature $: -40^{\circ}C \text{ to } + 85^{\circ}C$: -40°C to +100°C Storage Temperature Connectors (Standard) : SMA-FEMALE Connectors (Option) : BNC-FEMALE Weight (SMA Connector) : 85g (typ.)

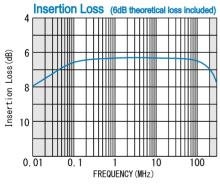
NOTE: All RF Ports are DC short to GND.

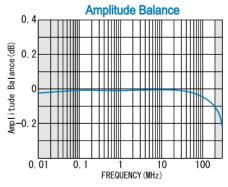
HOW TO ORDER

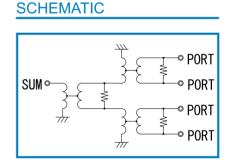
Model Name R&K-PD090-1S

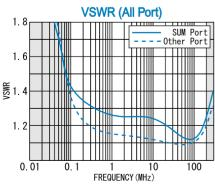
S = SMA - FEMALE B = BNC - FEMALE

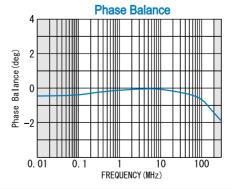
TYPICAL PERFORMANCE (Temp @+25°C)

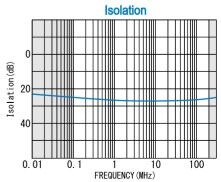












R&K reserves the right to make changes in the specifications of or discontinue products at any time without notice. R&K products shall not be used for or in connection with equipment that requires an extremely high level of reliability and safety such as aerospace uses or medical life support equipment. Further, R&K cannot export products to any country for use in military or defense applications

R&K Company Limited

721-1 Maeda, Fuji-City, Shizuoka-Pref. 416-8577 Japan Tel:+81-545-31-2600 E-mail:info@rkco.jp Fax: +81-545-31-1600 URL: http://rk-microwave.com