# QUADRATURE HYBRID

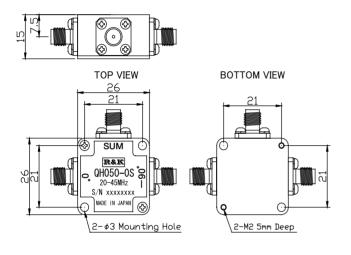


## **R&K-QH050-0S**



#### **OUTLINE DRAWING**

**XIN MILLIMETERS** 



■ 2Way-90°

■ Frequency Range : 20 **∼** 45MHz

High Isolation

■ Low Loss

■ RoHS Compliance

### **SPECIFICATIONS**

Frequency Range : 20 - 45MHz Insertion Loss : 0.7dB (max.)

(Except Coupling Loss 3.0dB)

Amplitude Balance : 1.5dB (max.) Isolation : 22dB (min.) : ±4° (max.) Phase Balance : 90°

Phase Difference

Between Output Ports

VSWR (All Ports) : 1.5:1 (max.) Impedance : 50 Ω

Maximum RF Input Power

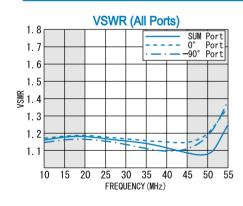
**Operating Temperature** : -40°C to + 85°C Storage Temperature : -40°C to +100°C Connectors (Standard) : SMA-FEMALE Connectors (Option) : BNC-FEMALE : N-FEMALE

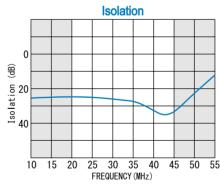
Weight (SMA Connector) : 30g (typ.)

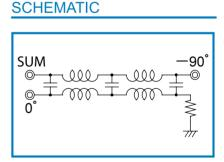
### **HOW TO ORDER**

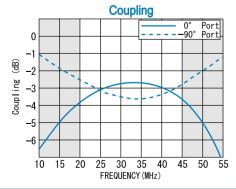
Model Name S = SMA - FEMALE B = BNC - FEMALE R&K-QH050-0S N = N - FEMALE

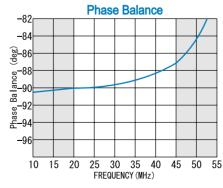
#### TYPICAL PERFORMANCE (Temp @+25°C)











R&K reserves the right to make changes in the specifications of or discontinue products at any time without notice. R&K products shall not be used for or in connection with equipment that requires an extremely high level of reliability and safety such as aerospace uses or medical life support equipment. Further, R&K cannot export products to any country for use in military or defense applications.

# R&K Company Limited

721-1 Maeda, Fuji-City, Shizuoka-Pref. 416-8577 Japan Tel: +81-545-31-2600 E-mail: info@rkco.jp Fax: +81-545-31-1600 URL: http://rk-microwave.com