QUADRATURE HYBRID

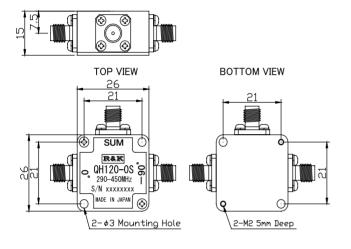


R&K-QH120-0S



OUTLINE DRAWING

XIN MILLIMETERS



■ 2Way-90°

■ Frequency Range : 290 ~ 450MHz

■ High Isolation

■ Low Loss

■ RoHS Compliance

SPECIFICATIONS

Frequency Range : 290 - 450MHz Insertion Loss : 0.7dB (max.)

(Except Coupling Loss 3.0dB)

 $\begin{array}{lll} \mbox{Amplitude Balance} & : 1.2d\mbox{B (max.)} \\ \mbox{Isolation} & : 18d\mbox{B (min.)} \\ \mbox{Phase Balance} & : \pm 5^{\circ} \mbox{ (max.)} \\ \end{array}$

Phase Difference : 90°

Between Output Ports

VSWR (All Ports) : 1.5:1 (max.) Impedance : 50Ω

Maximum RF Input Power : 1W
Operating Temperature : -40°

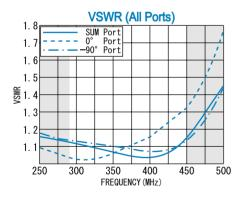
 $\begin{array}{lll} \text{Operating Temperature} & : -40^{\circ}\text{C to} + 85^{\circ}\text{C} \\ \text{Storage Temperature} & : -40^{\circ}\text{C to} + 100^{\circ}\text{C} \\ \text{Connectors (Standard)} & : \text{SMA-FEMALE} \\ \text{Connectors (Option)} & : \text{BNC-FEMALE} \\ & : \text{N-FEMALE} \\ \end{array}$

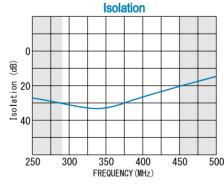
Weight (SMA Connector) : 30g (typ.)

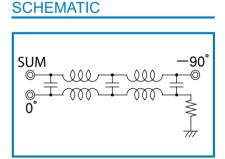
HOW TO ORDER

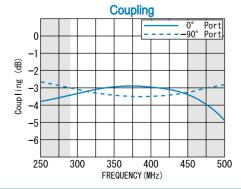
Model Name R&K-QH120-0S N = N - FEMALE N = N - FEMALE

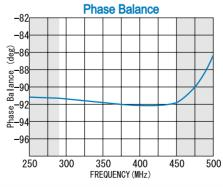
TYPICAL PERFORMANCE (Temp @+25°C)











R&K reserves the right to make changes in the specifications of or discontinue products at any time without notice. R&K products shall not be used for or in connection with equipment that requires an extremely high level of reliability and safety such as aerospace uses or medical life support equipment. Further, R&K cannot export products to any country for use in military or defense applications.

R&K Company Limited