# DOUBLE BALANCED MIXER

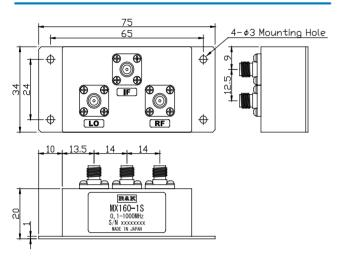


## R&K-MX160-1S



#### **OUTLINE DRAWING**

**XIN MILLIMETERS** 



LO&RF Frequency  $: 0.1 \sim 1000 MHz$ IF Frequency Lo Drive Level :DC ~ 1000MHz : +20dBm

■ Low Cost

■ RoHS Compliance

#### **SPECIFICATIONS**

Frequency Range [LO&RF] : 0.1 - 1000MHz : DC - 1000MHz [IF]

Conversion Loss Max. (LO Drive Level +20dBm)

	•		,
	0.1 - 1MHz	1 - 500MHz	500 - 1000MHz
Typ.	6.0dB	5.5dB	7.0dB
Max.	12.5dB	7.5dB	10.0dB

#### Isolation (min.)

	0.1 - 1MHz	1 - 500MHz	500 - 1000MHz
LO - RF	50dB	25dB	20dB
LO - IF	45dB	20dB	12dB
RF - IF	30dB	10dB	5dB

Input IP3 @Center Band : +27dBm (typ.) Input 1dB Comp. Point :+15dBm (typ.) Impedance (All Ports) : 50 Ω Maximum RF Input Power : 500mW Maximum Peak IF Current : 50mA

Operating Temperature  $: -40^{\circ}$ C to  $+ 85^{\circ}$ C Storage Temperature -40°C to +100°C Connectors (Standard) : SMA-Female Connectors (Option) : BNC-Female Weight (SMA Connector) : 65g (typ.)

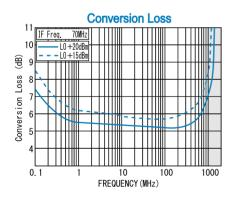
**SCHEMATIC** 

#### **HOW TO ORDER**

Model Name R&K-MX160-1S

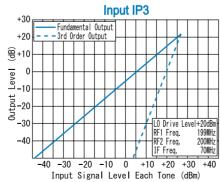
S = SMA - FEMALE B = BNC - FEMALE

#### TYPICAL PERFORMANCE (Temp @+25°C)





### Isolation 60 8 50 40 <u>8</u> 30 10 LO Drive Level +20dE 10 100 FREQUENCY (MHz)



R&K reserves the right to make changes in the specifications of or discontinue products at any time without notice. R&K products shall not be used for or in connection with equipment that requires an extremely high level of reliability and safety such as aerospace uses or medical life support equipment. Further, R&K cannot export products to any country for use in military or defense applications.

## R&K Company Limited

721-1 Maeda, Fuji-City, Shizuoka-Pref. 416-8577 Japan Tel: +81-545-31-2600 E-mail: info@rkco.jp Fax: +81-545-31-1600 URL: http://rk-microwave.com