TRIPLE BALANCED MIXER

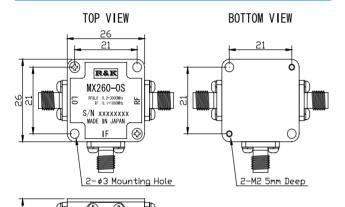


R&K-MX260-0S



OUTLINE DRAWING

XIN MILLIMETERS



■ L0&RF Frequency■ IF Frequency■ Lo Drive Level :0.2 **~** 3000MHz :0.1 ~ 1000MHz $\pm 15dBm$

■ Low Cost

■ RoHS Compliance

SPECIFICATIONS

Frequency Range [LO&RF] : 0.2 - 3000MHz : 0.1 - 1000MHz [IF]

Conversion Loss Max. (LO Drive Level +15dBm)

			•
	0.2 - 2MHz	2 - 1500MHz	1500 - 3000MHz
Тур.	6.5dB	6.5dB	7.0dB
Max.	10.0dB	8.5dB	9.5dB

Isolation (min.)

	0.2 - 2MHz	2 - 1500MHz	1500 - 3000MHz
LO - RF	15dB	20dB	22dB
LO - IF	20dB	25dB	20dB
RF - IF	20dB	25dB	20dB

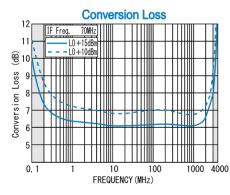
Input IP3 @Center Band : +19dBm (typ.) Input 1dB Comp. Point : + 9dBm (typ.) Impedance (All Ports) : 50 Ω Maximum RF Input Power : 200mW Maximum Peak IF Current : 50mA

: -40°C to + 85°C Operating Temperature -40°C to +100°C Storage Temperature Connectors (Standard) : SMA-Female Connectors (Option) : N-Female Weight (SMA Connector) : 30g (typ.)

HOW TO ORDER

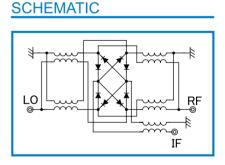
Model Name R&K-MX260-0S S = SMA - FEMALE N = N - FEMALE

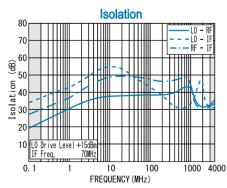
TYPICAL PERFORMANCE (Temp @+25°C)

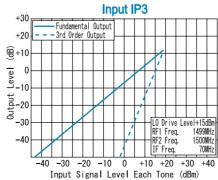


(。









R&K reserves the right to make changes in the specifications of or discontinue products at any time without notice. R&K products shall not be used for or in connection with equipment that requires an extremely high level of reliability and safety such as aerospace uses or medical life support equipment. Further, R&K cannot export products to any country for use in military or defense applications.

R&K Company Limited

721-1 Maeda, Fuji-City, Shizuoka-Pref. 416-8577 Japan Tel: +81-545-31-2600 E-mail: info@rkco.jp Fax: +81-545-31-1600 URL: http://rk-microwave.com