DOUBLE BALANCED MIXER

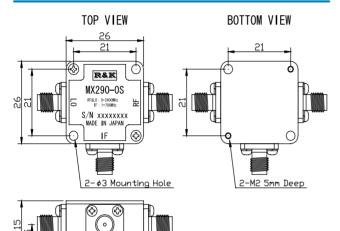


R&K-MX290-0S



OUTLINE DRAWING

XIN MILLIMETERS



■ L0&RF Frequency■ IF Frequency■ Lo Drive Level :5 **~** 2400MHz ~ 700MHz :1

:+7dBm

■ Low Cost

■ RoHS Compliance

SPECIFICATIONS

: 5 - 2400MHz Frequency Range [LO&RF]

[IF] : 1 - 700MHz

Conversion Loss Max. (LO Drive Level +7dBm)

| | 5 - 50MHz | 50 - 1200MHz | 1200 - 2400MHz |
|------|-----------|--------------|----------------|
| Тур. | 7.0dB | 7.0dB | 8.0dB |
| Max. | 10.0dB | 9.0dB | 10.0dB |

Isolation (min.)

| | 5 - 50MHz | 50 - 1200MHz | 1200 - 2400MHz |
|---------|-----------|--------------|----------------|
| LO - RF | 45dB | 25dB | 18dB |
| LO - IF | 40dB | 18dB | 15dB |
| RF - IF | 10dB | 10dB | 8dB |

Input IP3 @Center Band : +10dBm (typ.) Input 1dB Comp. Point : + 1dBm (typ.) Impedance (All Ports) : 50 Ω

Maximum RF Input Power : 50mW Maximum Peak IF Current : 50mA

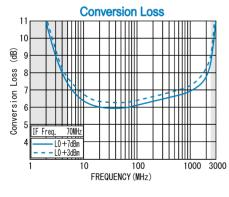
 $: -40^{\circ}\text{C to} + 85^{\circ}\text{C}$ **Operating Temperature** Storage Temperature : -40°C to +100°C Connectors (Standard) : SMA-Female Connectors (Option) : N-Female Weight (SMA Connector) : 30g (typ.)

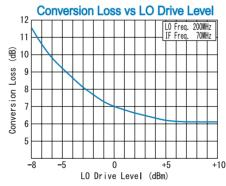
HOW TO ORDER

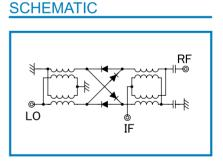
Model Name R&K-MX290-0S

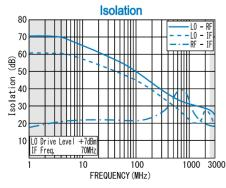
S = SMA - FEMALE N = N - FEMALE

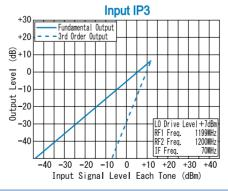
TYPICAL PERFORMANCE (Temp @+25°C)











R&K reserves the right to make changes in the specifications of or discontinue products at any time without notice. R&K products shall not be used for or in connection with equipment that requires an extremely high level of reliability and safety such as aerospace uses or medical life support equipment Further, R&K cannot export products to any country for use in military or defense applications.

R&K Company Limited

721-1 Maeda, Fuji-City, Shizuoka-Pref. 416-8577 Japan Tel:+81-545-31-2600 E-mail:info@rkco.jp Fax: +81-545-31-1600 URL: http://rk-microwave.com