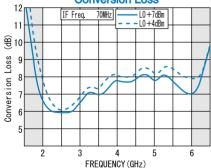
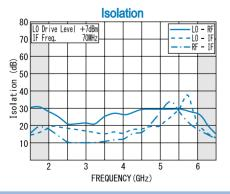
DOUBLE BALANCED MIXER

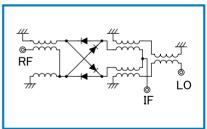


R&AAMX370-18	<pre> L0&RF Frequency :2 ~ 6 GHz DC ~ 2.5GHz Lo Drive Level :+7dBm Low Cost RoHS Compliance SPECIFICATIONS Frequency Range [LO&RF] :2 - 6 GHz [IF] : DC - 2.5GHz Conversion Loss Max. (LO Drive Level +7dBm) 1000000000000000000000000000000000000</pre>
	Isolation (min.)
OUTLINE DRAWING XIN MILLIMETERS	2 - 3.5GHz 3.5 - 5GHz 5 - 6GHz LO - RF 15dB 15dB 12dB
L 75 J	LO - IF 8dB 8dB 10dB
4- ≠3 Mounting Hole	RF - IF 5dB 8dB 12dB
	Input IP3 @Center Band: +10dBm (typ.)Input 1dB Comp. Point: + 3dBm (typ.)Impedance (All Ports): 50Ω Maximum RF Input Power: $50mW$ Maximum Peak IF Current: $50mA$ Operating Temperature: $-40^{\circ}C$ to $+ 85^{\circ}C$ Storage Temperature: $-40^{\circ}C$ to $+100^{\circ}C$ Connectors: SMA-FemaleWeight: $65g$ (typ.)HOW TO ORDERModel NameR&K-MX370-1S
TYPICAL PERFORMANCE (Temp @+25°C)	
Conversion Loss Conversion Loss	vs LO Drive Level SCHEMATIC
12 11 11 12 11 12 11 12 12 12	Image: Constraint of the second se









Input IP3 +30 -Fundamental Outr -3rd Order Output Output +20 ଞ୍ଚି+10 LO Drive Level +7dBm RF1 Freq. 4070MHz RF2 Freq. 4071MHz IF Freq. 70MHz -30 -40 0 -30 -20 -10 0 +10 +20 +30 +40 Input Signal Level Each Tone (dBm) -40 -30

R&K reserves the right to make changes in the specifications of or discontinue products at any time without notice. R&K products shall not be used for or in connection with equipment that requires an extremely high level of reliability and safety such as aerospace uses or medical life support equipment. Further, R&K cannot export products to any country for use in military or defense applications.

Limited **R&K Company**

721-1 Maeda, Fuji-City, Shizuoka-Pref. 416-8577 Japan Tel:+81-545-31-2600 E-mail:info@rkco.jp Fax:+81-545-31-1600 URL:http://rk-microwave.com