DOUBLE BALANCED MIXER

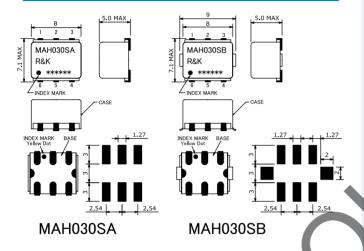


R&K-MAH030



OUTLINE DRAWING

XIN MILLIMETERS



: DC-1000MHz

Frequency High LO Drive Level : +15dBm

Small & Low Cost / Surface Mount

■ RoHS Compliance

SPECIFICATIONS

Frequency Range [LO&RF] : 0.1-1000MHz

: DC-1000MHz [IF]

(LO Drive Level +15dBm)

•			,
	0.1 - 2MHz	2 - 500MHz	500 - 1000MHz
Typ.	6.0dB	5.5dB	7.0dB
Max.	8.5dB	7.5dB	9.0dB

Isolation (min.)

	0.1 - 2MHz	2 - 500MHz	500 - 1000MHz
LO - RF	45dB	25dB	25dB
LO - IF	45dB	25dB	15dB
RF - IF	30dB	15dB	7dB

Input IP3 @Center Band : +25dBm (typ.) Input 1dB Comp. Point +10dBm (typ.)

Impedance (All Ports) : 50 Ω Maximum RF Input Power : 200mW Maximum Peak IF Current : 50mA

Operating Temperature -40° C to $+85^{\circ}$ C Storage Temperature -40°C to +100°C Max.Reflow Soldering Temp. : 260°C,10sec. Reflow Soldering Repeatability : 3 times Weight (Standard) : 0.47g (typ.)

SCHEMATIC

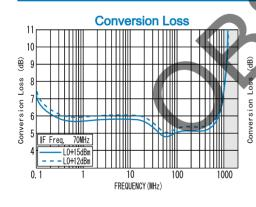
HOW TO ORDER

Model Name R&K-MAH030SA-BLK

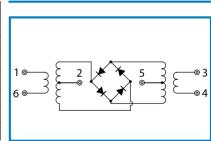
BLK=Antistatic bag TR1=Tape & Reel Package

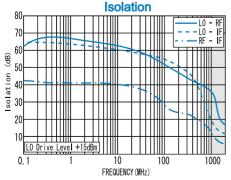
SA=Case Type of SA SB=Case Type of <u>SB</u>

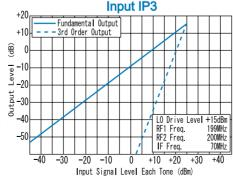
TYPICAL PERFORMANCE (Temp @+25°C











Function	Pin No.	Function	Pin No.
LO+	1	LO-	6
RF+	4	RF-	3
I F+	2	I F-	5

R&K reserves the right to make changes in the specifications of or discontinue products at any time without notice. R&K products shall not be used for or in connection with equipment that requires an extremely high level of reliability and safety such as aerospace uses or medical life support equipment. Further, R&K cannot export products to any country for use in military or defense applications.

R&K Company Limited

721-1 Maeda, Fuji-City, Shizuoka-Pref. 416-8577 Japan Tel: +81-545-31-2600 E-mail: info@rkco.jp Fax: +81-545-31-1600 URL: http://rk-microwave.com